30 year District Cumulative Average

Actual District Cumulative Average

X - Agromet Weeks
Y - Rainfall (mm)

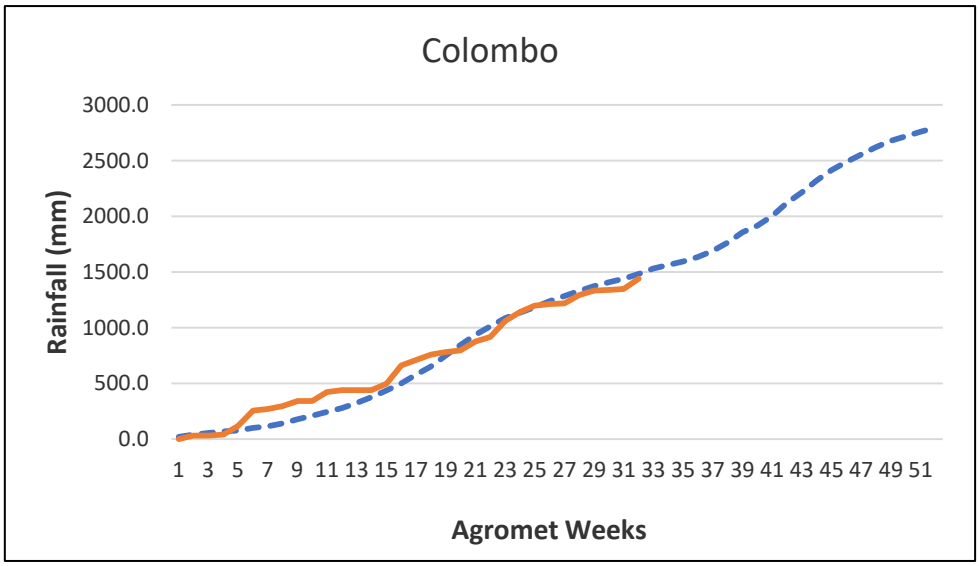

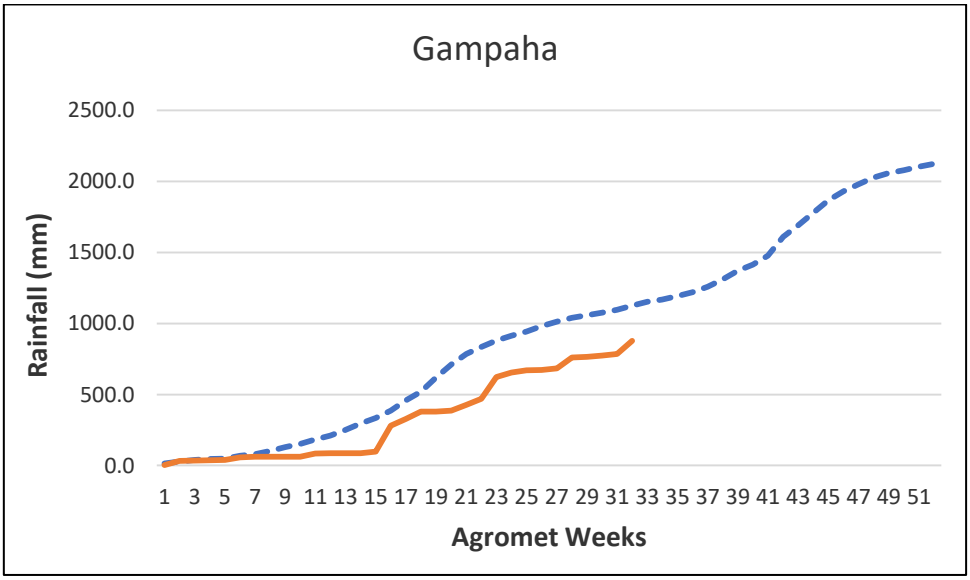

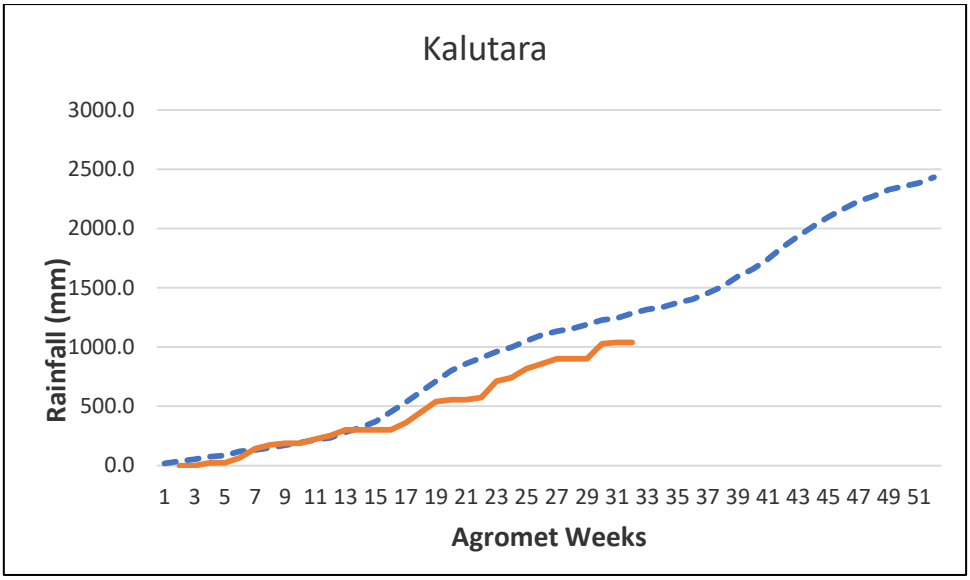
Kalutara
3000.0
2500.0
2000.0
1500.0
1000.0
500.0
0.0
Rainfall (mm)
1 3 5 7 9 11 13 15 17 19 21 23 25 27 29 31 33 35 37 39 41 43 45 47 49 51
Agromet Weeks

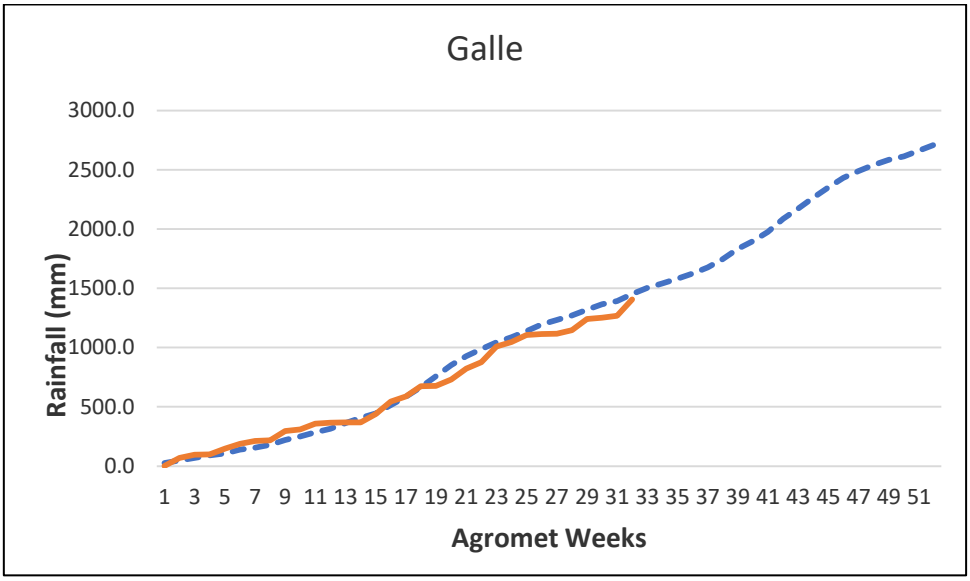
Galle
3000.0
2500.0
2000.0
1500.0
1000.0
500.0
0.0
Rainfall (mm)
1 3 5 7 9 11 13 15 17 19 21 23 25 27 29 31 33 35 37 39 41 43 45 47 49 51
Agromet Weeks

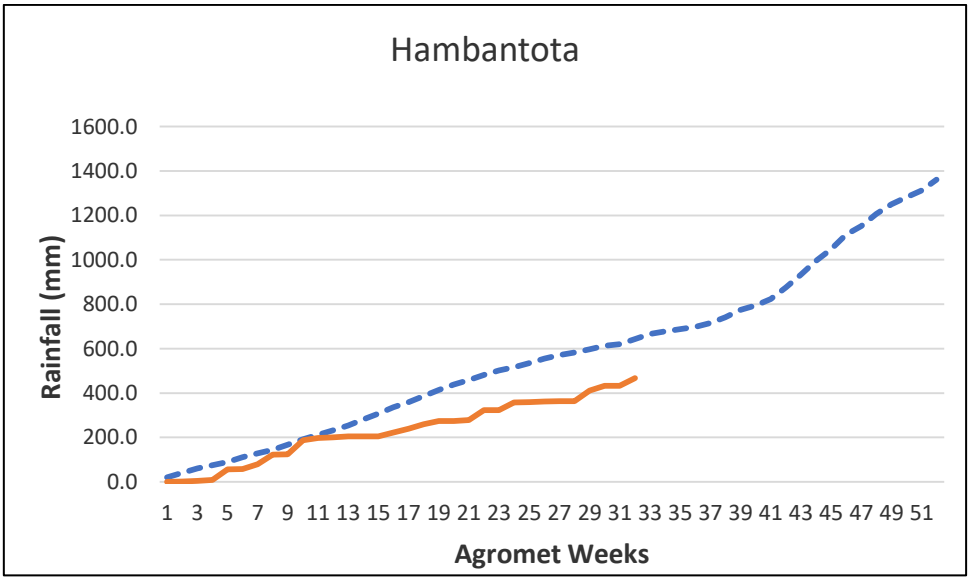
Hambantota
1600.0
1400.0
1200.0
1000.0
800.0
600.0
400.0
200.0
0.0
Rainfall (mm)
1 3 5 7 9 11 13 15 17 19 21 23 25 27 29 31 33 35 37 39 41 43 45 47 49 51
Agromet Weeks

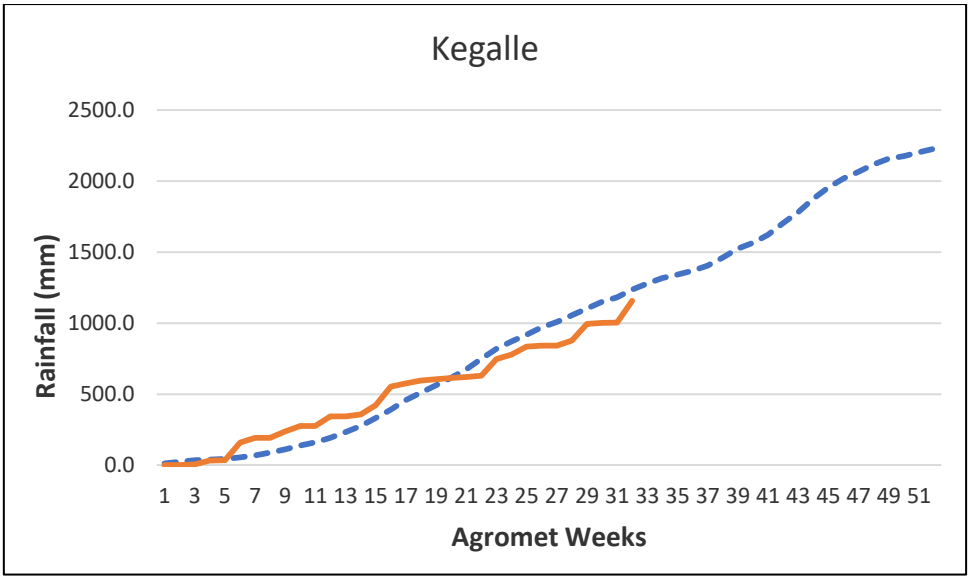
Kegalle
2500.0
2000.0
1500.0
1000.0
500.0
0.0
Rainfall (mm)
1 3 5 7 9 11 13 15 17 19 21 23 25 27 29 31 33 35 37 39 41 43 45 47 49 51
Agromet Weeks

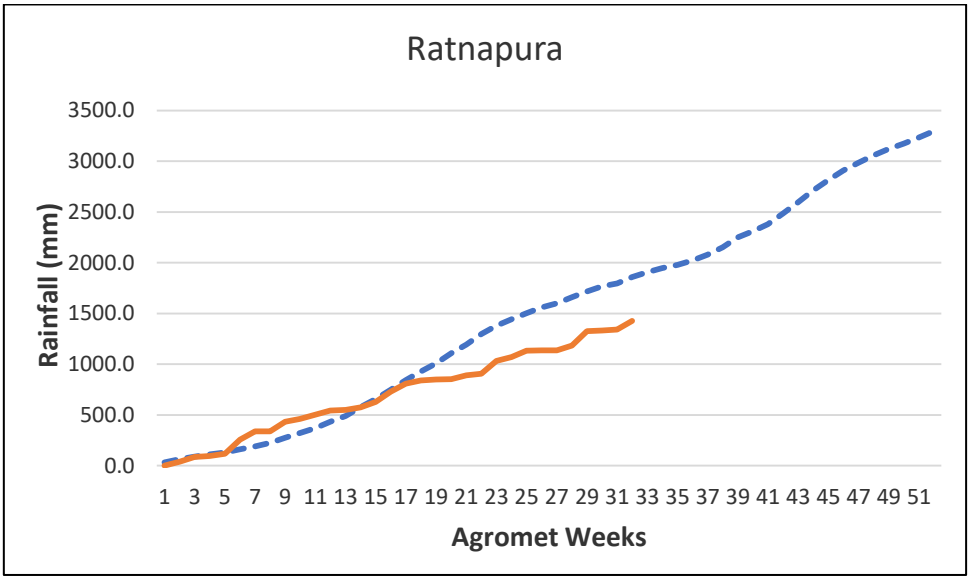
Ratnapura
3500.0
3000.0
2500.0
2000.0
1500.0
1000.0
500.0
0.0
Rainfall (mm)
1 3 5 7 9 11 13 15 17 19 21 23 25 27 29 31 33 35 37 39 41 43 45 47 49 51
Agromet Weeks

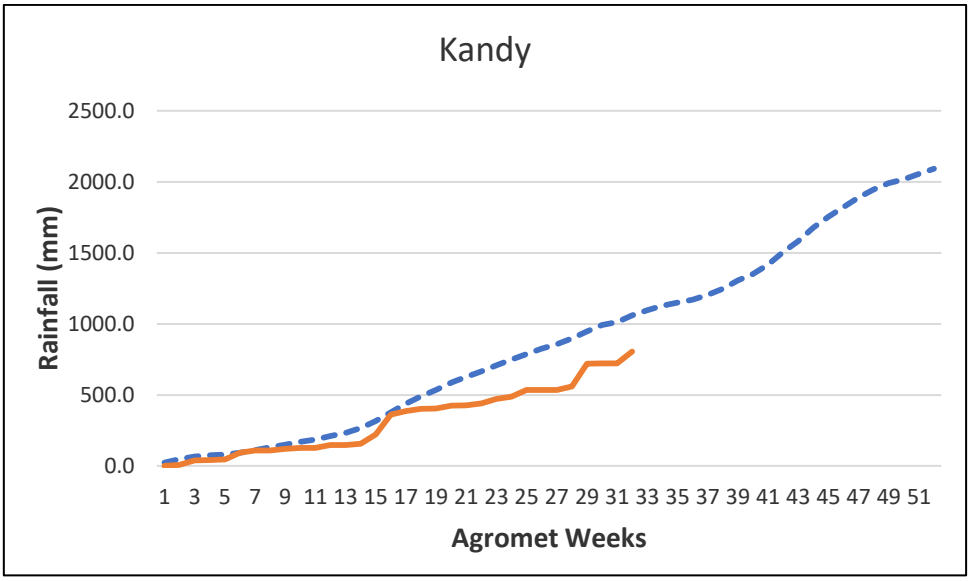
Kandy
2500.0
2000.0
1500.0
1000.0
500.0
0.0
Rainfall (mm)
1 3 5 7 9 11 13 15 17 19 21 23 25 27 29 31 33 35 37 39 41 43 45 47 49 51
Agromet Weeks

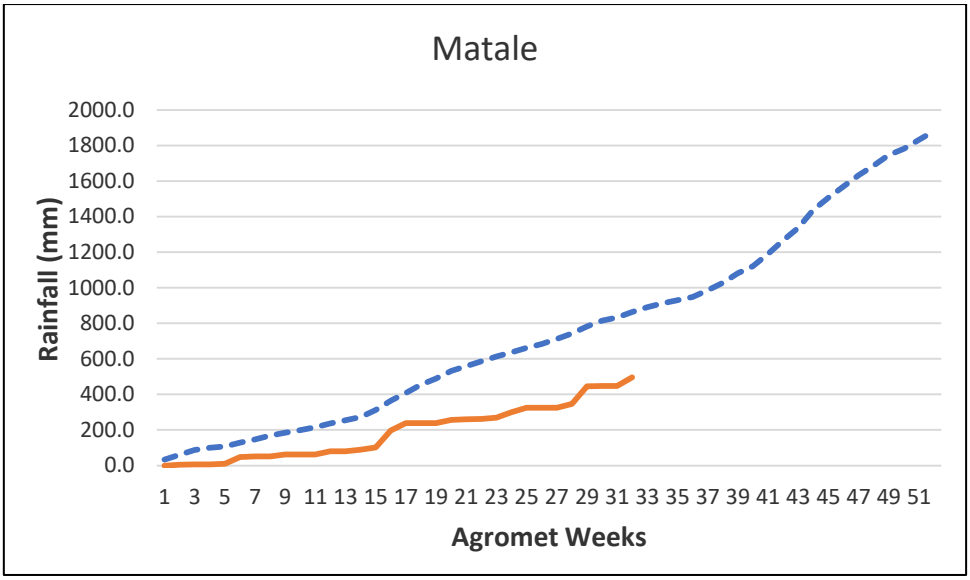
Matale
Rainfall (mm)
2000.0
1800.0
1600.0
1400.0
1200.0
1000.0
800.0
600.0
400.0
200.0
0.0
1 3 5 7 9 11 13 15 17 19 21 23 25 27 29 31 33 35 37 39 41 43 45 47 49 51
Agromet Weeks

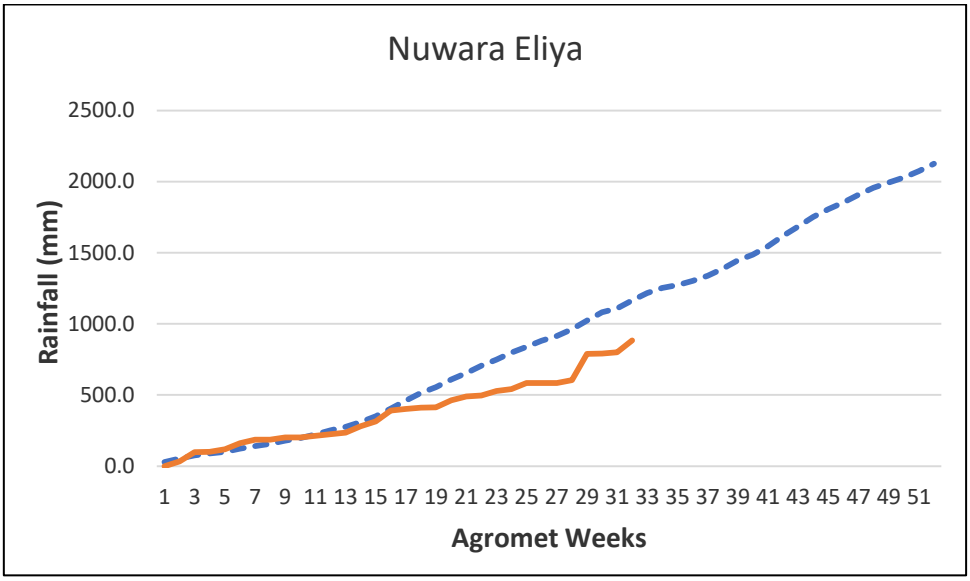
Nuwara Eliya
Rainfall (mm)
2500.0
2000.0
1500.0
1000.0
500.0
0.0
1 3 5 7 9 11 13 15 17 19 21 23 25 27 29 31 33 35 37 39 41 43 45 47 49 51
Agromet Weeks

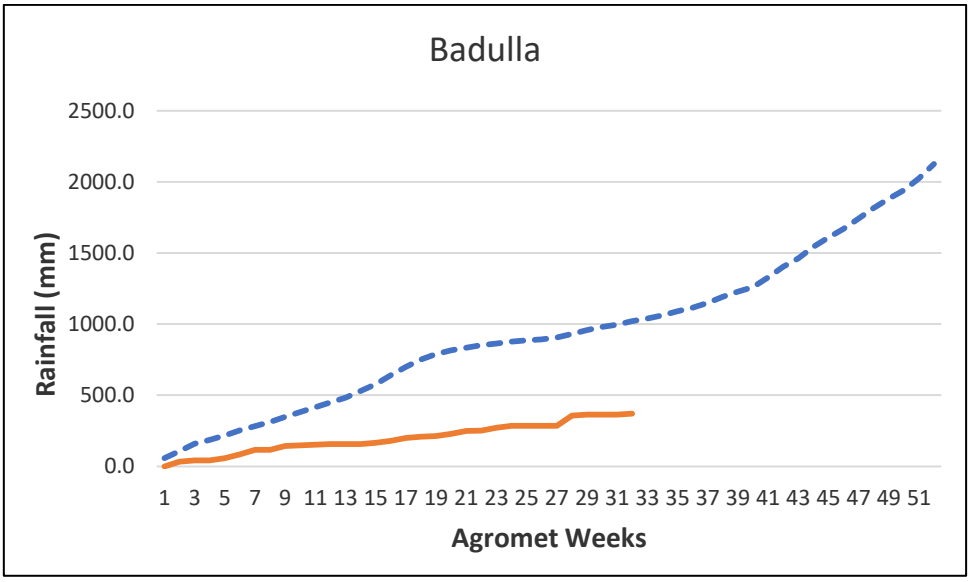
Badulla
Rainfall (mm)
2500.0
2000.0
1500.0
1000.0
500.0
0.0
1 3 5 7 9 11 13 15 17 19 21 23 25 27 29 31 33 35 37 39 41 43 45 47 49 51
Agromet Weeks

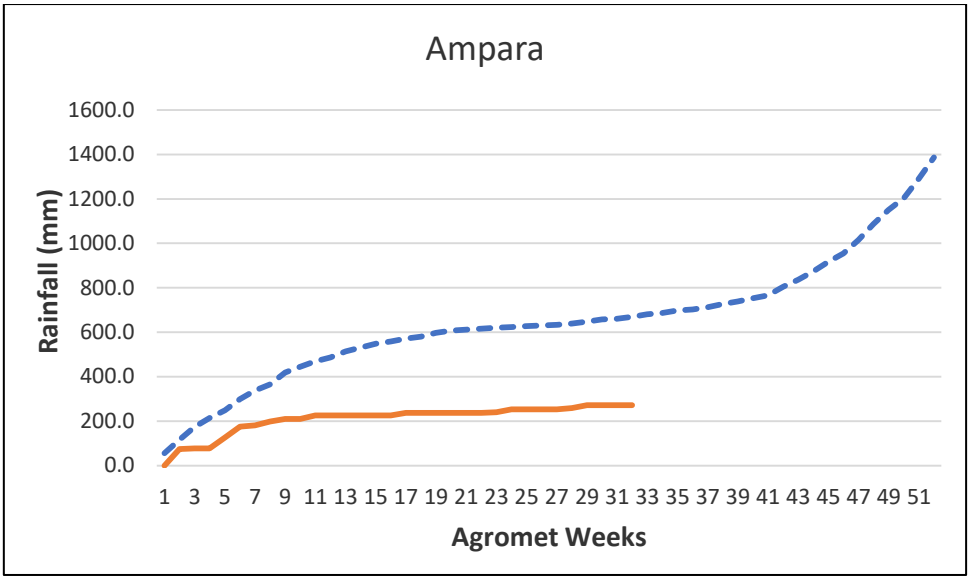
Ampara
Rainfall (mm)
1600.0
1400.0
1200.0
1000.0
800.0
600.0
400.0
200.0
0.0
1 3 5 7 9 11 13 15 17 19 21 23 25 27 29 31 33 35 37 39 41 43 45 47 49 51
Agromet Weeks

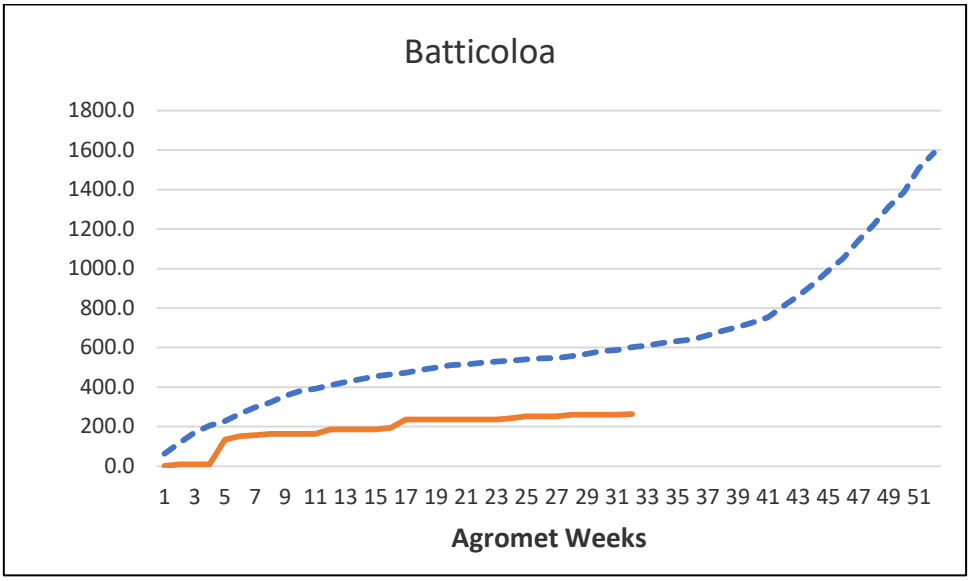
Batticoloa
1800.0
1600.0
1400.0
1200.0
1000.0
800.0
600.0
400.0
200.0
0.0
1 3 5 7 9 11 13 15 17 19 21 23 25 27 29 31 33 35 37 39 41 43 45 47 49 51
Agromet Weeks

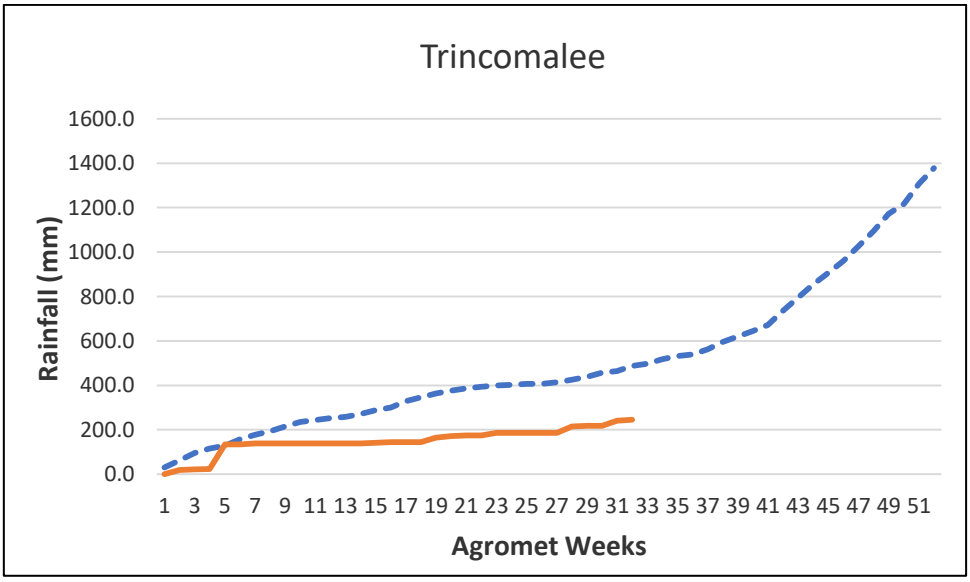
Trincomalee
Rainfall (mm)
1600.0
1400.0
1200.0
1000.0
800.0
600.0
400.0
200.0
0.0
1 3 5 7 9 11 13 15 17 19 21 23 25 27 29 31 33 35 37 39 41 43 45 47 49 51
Agromet Weeks

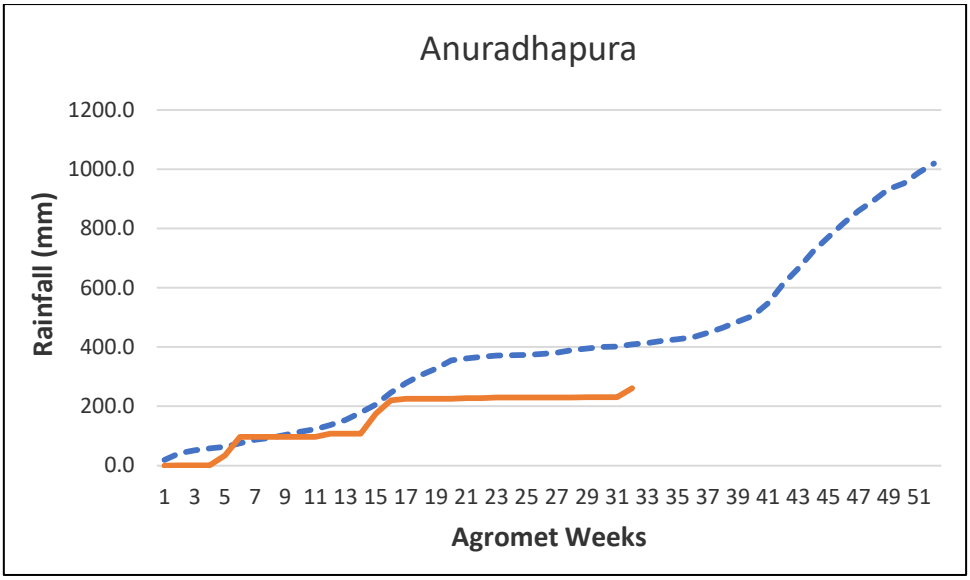
Anuradhapura
Rainfall (mm)
1200.0
1000.0
800.0
600.0
400.0
200.0
0.0
1 3 5 7 9 11 13 15 17 19 21 23 25 27 29 31 33 35 37 39 41 43 45 47 49 51
Agromet Weeks

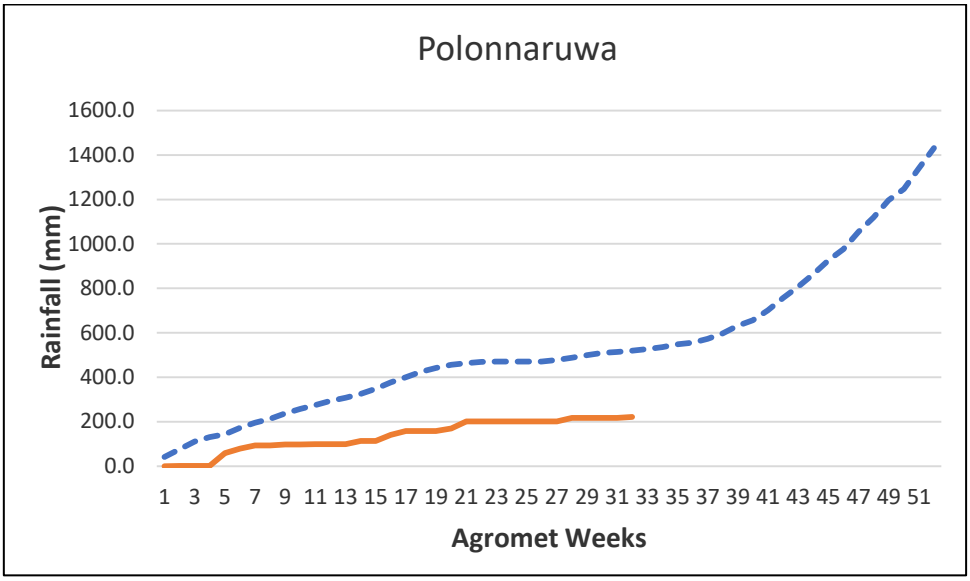
Polonnaruwa
Rainfall (mm)
1600.0
1400.0
1200.0
1000.0
800.0
600.0
400.0
200.0
0.0
1 3 5 7 9 11 13 15 17 19 21 23 25 27 29 31 33 35 37 39 41 43 45 47 49 51
Agromet Weeks

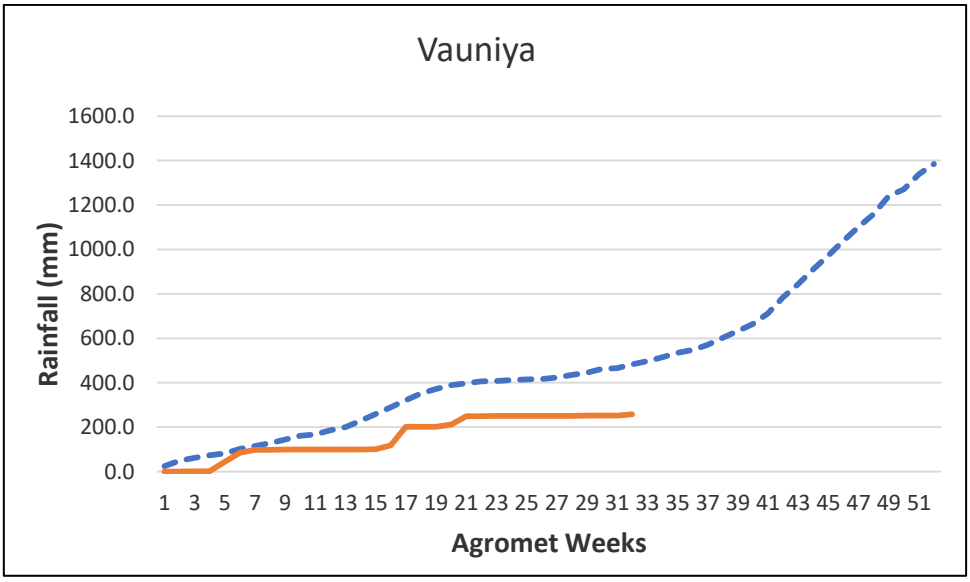
Vauniya
Rainfall (mm)
1600.0
1400.0
1200.0
1000.0
800.0
600.0
400.0
200.0
0.0
1 3 5 7 9 11 13 15 17 19 21 23 25 27 29 31 33 35 37 39 41 43 45 47 49 51
Agromet Weeks

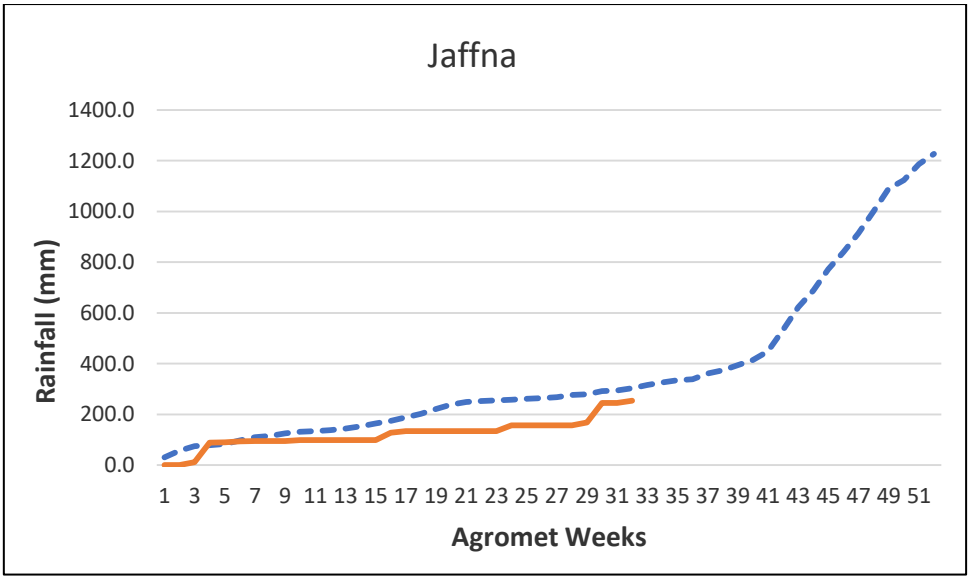
Jaffna
1400.0
1200.0
1000.0
800.0
600.0
400.0
200.0
0.0
Rainfall (mm)
1 3 5 7 9 11 13 15 17 19 21 23 25 27 29 31 33 35 37 39 41 43 45 47 49 51
Agromet Weeks

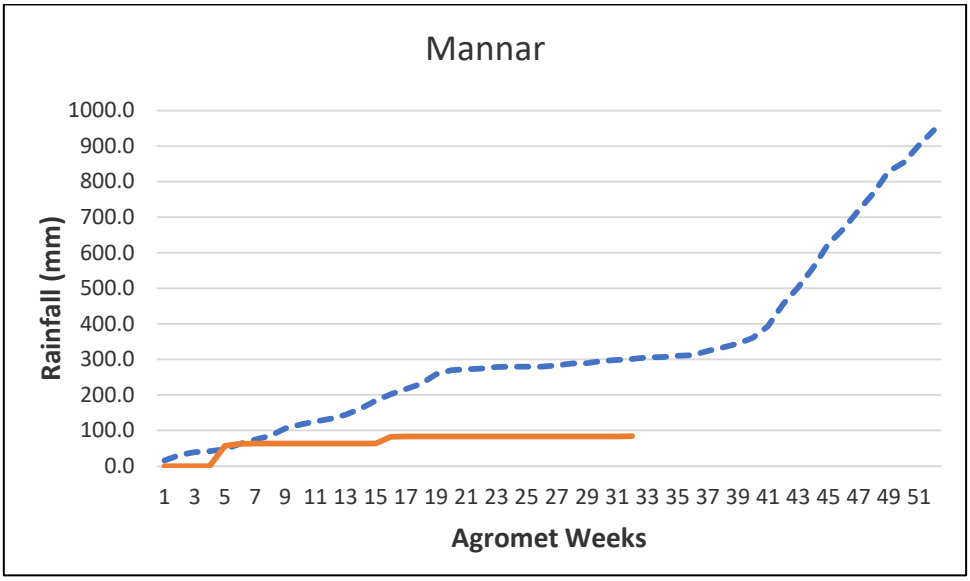
Mannar
1000.0
900.0
800.0
700.0
600.0
500.0
400.0
300.0
200.0
100.0
0.0
Rainfall (mm)
1 3 5 7 9 11 13 15 17 19 21 23 25 27 29 31 33 35 37 39 41 43 45 47 49 51
Agromet Weeks

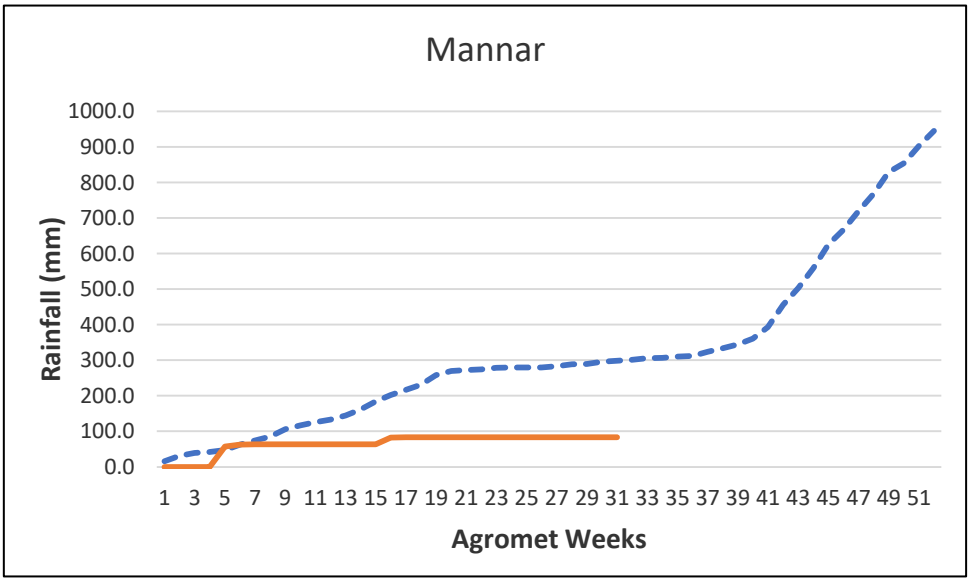
Mannar
1000.0
900.0
800.0
700.0
600.0
500.0
400.0
300.0
200.0
100.0
0.0
Rainfall (mm)
1 3 5 7 9 11 13 15 17 19 21 23 25 27 29 31 33 35 37 39 41 43 45 47 49 51
Agromet Weeks

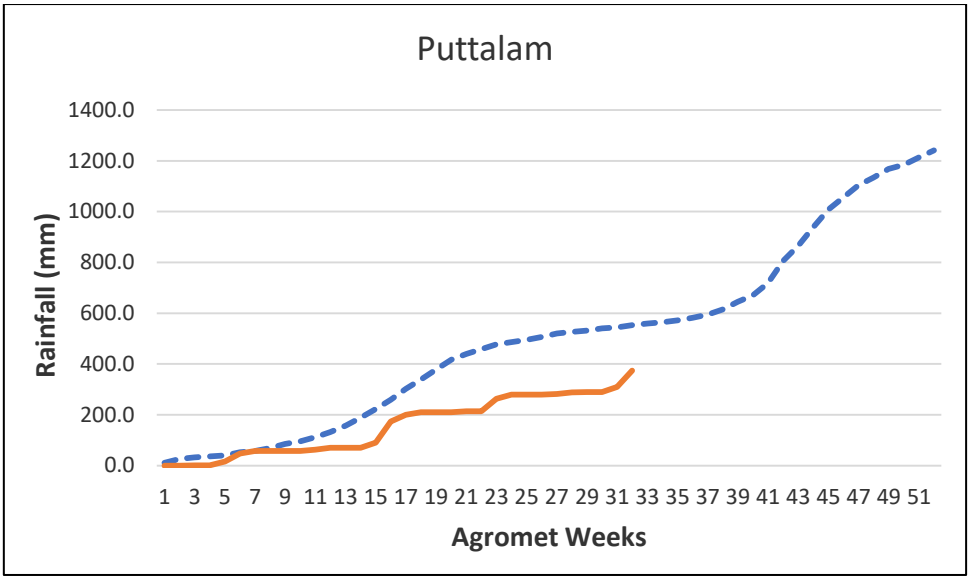
Puttalam
Rainfall (mm)
1400.0
1200.0
1000.0
800.0
600.0
400.0
200.0
0.0
1 3 5 7 9 11 13 15 17 19 21 23 25 27 29 31 33 35 37 39 41 43 45 47 49 51
Agromet Weeks

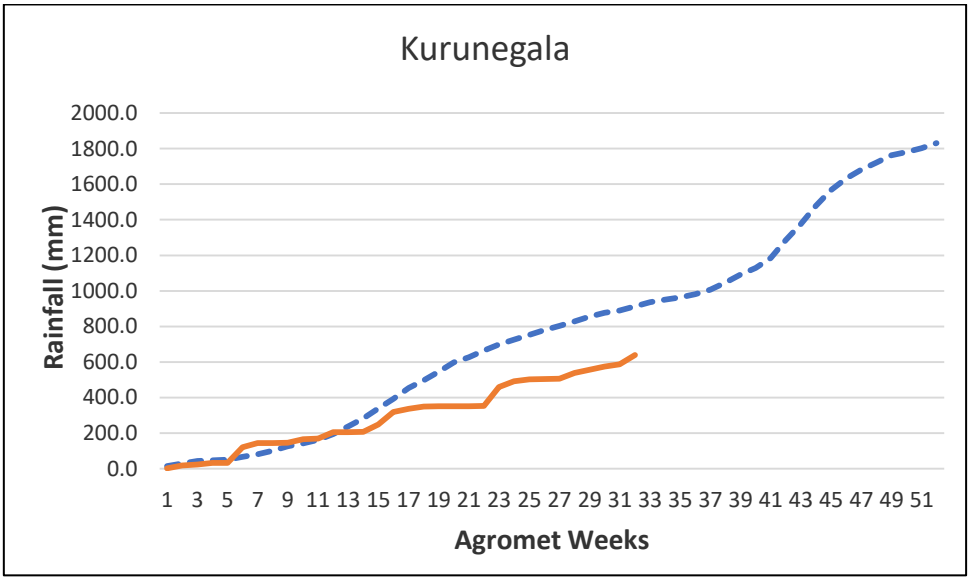
Kurunegala
Rainfall (mm)
2000.0
1800.0
1600.0
1400.0
1200.0
1000.0
800.0
600.0
400.0
200.0
0.0
1 3 5 7 9 11 13 15 17 19 21 23 25 27 29 31 33 35 37 39 41 43 45 47 49 51
Agromet Weeks